CLRC	Rutherford Appleton Laboratory	INCOMING / OUTGOING INSPECTION REPORT		PRODUCT ASSURANCE Space Science and Technology Department			
Spacecraft/Project		HERSCHEL	Document No	SPIRE-RAL R	EP-0017	54	
Instrument/Model		SPIRE / CQM (SMEC & CM3)	Issue No	ue No 1 REV 0		0	
Subsystem		LAM	Date 30 Jul 03				

Report at receipt/delivery or other major movement of instrument/hardware and associated GSE.

Inspection Report Incoming / outgoing	SMEC & CM3
---------------------------------------	------------

ТО
RAL

Inspection c	onducted by	Witnessed by (Pr	oduct Assurance)
Name	Signature / Date	Name	Signature / Date
Eric Sawyer		Eric Clark	

CLRC	Rutherford Appleton Laboratory	INCOMING / OUTGOING INSPECTION REPORT		PRODUCT ASSURANCE Space Science and Technology Department			
Spacecraft/Project		HERSCHEL	Document No	SPIRE-RAL R	EP-0017	54	
Instrument/Mod	del	SPIRE / CQM (SMEC & CM3)	Issue No	1	REV	0	
Subsystem		LAM	Date	30 Jul 03			

INTRODUCTION

This inspection report shall be completed for formal transfers of hardware between RAL and customers, agencies or collaborating organisations

The following must be inspected:

Documentation	SECTION	1
Containers		2
Visual Inspection of Hardware		3
Interface Verification		4

Each section contains a checklist that shall be completed.

Unused boxes should have N/A entered.

Deviations e.g. items not delivered or incomplete documentation must be noted in the comments column.

For previously agreed deviations refer to the Delivery Review Board (DRB) minutes of meeting (MOM) or similar.

NCR's must be raised for other deviations, damage or defects noted.

GLRC	Rutherford Appleton Laboratory	INCOMING / OUTGOING INSPECTION REPORT S		PRODUCT ASSURANCE Space Science and Technology Department			
Spacecraft/Project		HERSCHEL	Document No	SPIRE-RAL RI	EP-0017	54	
Instrument/Mod	del	SPIRE / CQM (SMEC & CM3)	Issue No	1	REV	0	
Subsystem		LAM	Date	te 30 Jul 03			

SECTION 1: DOCUMENTATION

Documentation shall be checked for completeness, any items not received or to be delivered later should be noted.

Note 1: The delivery review board minutes should list outstanding items, e.g. open work, open NCRs and Waivers etc. A copy should accompany or form part of the EIDP. If there is no EIDP then it should be referenced on this report.

Note 2: All items dispatched from the Laboratory must have a Dispatch Note completed and signed, with a copy filed in the appropriate section of the EIDP.

No.	Procedure	Comments (Include NCR Number if applicable)	Check N/A or ✓
1.1	Is the documentation complete	No Documentation with delivery, will be supplied at a later	N/A or ✓
1.2	Is the accompanying documentation compliant with project requirements	date	
1.3	Note DRB/MoM Document Number, minutes and note any discrepancies with respect to agreements recorded. OR attach copy of minutes.		N/A
1.4	Additional Remarks	CM3 is the STM replacement	

CLRC	Rutherford Appleton Laboratory	INCOMING / OUTGOING INSPECTION REPORT		PRODUCT ASSURANCE Space Science and Technology Department			
Spacecraft/Project		HERSCHEL	Document No SPIRE-RAL REP-001754		54		
Instrument/Model		SPIRE / CQM (SMEC & CM3)	Issue No	1 REV 0		0	
Subsystem		LAM	Date	30 Jul 03			

SECTION 2: INSPECTION OF CONTAINERS

No.	Procedure	Remarks (Include NCR Number if applicable)	Check N/A or ✓
	Transport Containers – External condition.		
2.1	Inspect the outside of the containers for obvious mechanical damage: Cracks, fasteners/locks clips, physical damage, dents or scratches etc. Handling provisions, Other damage		✓
2.2	Markings for description and destination		✓
2.3	Packing / unpacking instructions	None	
2.4	Warning labels relating to handling, lifting, stacking limits		✓
2.5	Additional Remarks Check security of container		N/A
	Transport Containers – Internal condition		
2.6	Check environmental monitors such as humidity indicators, shock recorders and record the location and readings on the inspection	None	
2.7	Check mounting fixtures or brackets and screws, padding and packing.	CM3 Mount Re HR-SP-RAL-NCR-042 Photographs Attached	
2.8	Additional Remarks Check security of container		✓

CLRC	Rutherford Appleton Laboratory	INCOMING / OUTGOING INSPECTION REPORT S		PRODUCT ASSURANCE Space Science and Technology Department			
Spacecraft/Project		HERSCHEL	Document No	SPIRE-RAL RI	EP-0017	54	
Instrument/Model		SPIRE / CQM (SMEC & CM3)	QM (SMEC & CM3) Issue No 1 REV		0		
Subsystem		LAM	Date	30 Jul 03			

SECTION 3: VISUAL INSPECTION OF HARDWARE

Insert one copy of the following section for each configuration item, OR Individual unit.

Note: Section 3 when used with the front sheet may be used as a complete report for small units prior to final closure, if this is done confirm unit interior check carried out before closure. Interior check will be limited to visible items.

CI NUMBER	SERIAL NUMBER	

No.	Procedure	Remarks (Include any NCR Numbers if Applicable	Check N/A or ✓
3.1	Check contents against shipping list	No shipping List available.	
3.2	Note external contamination		✓
3.3	Inspect the outside for physical damage, cracks, dents, scratches		✓
3.4	Degradation of painting		N/A
3.5	Mounting provisions	Se Section 2.7 (Re HR-SP-RAL-NCR-042)	
3.6	Fasteners correctly locked		✓
3.7	Check for protective covers on all electrical and fluid connectors and on optical and sensor apertures		N/A

2000
11/1
CLRC

Rutherford Appleton Laboratory

INCOMING / OUTGOING INSPECTION REPORT

PRODUCT ASSURANCE Space Science and Technology Department

Spacecraft/Project	HERSCHEL	Document No	SPIRE-RAL REP-001754		54
Instrument/Model	SPIRE / CQM (SMEC & CM3)	Issue No	1	REV	0
Subsystem	LAM	Date	30 Jul 03		

Check All Connectors

No.	Procedure	Remarks (Include NCR Number if applicable)	Check N/A or ✓
3.8.1	Bent pins		✓
3.8.2.	Internal / external damage		✓
3.8.3	Internal debris		✓
3.8.4	Connector covers fitted		✓
3.8.5	Connector savers in position		N/A
3.8.6	EMC Covers Fitted		N/A
3.8.7	RED tag items/covers fitted		N/A
3.8.8	Any other damage		✓

CLRC	Rutherford Appleton Laboratory
0 (1/2)	. ,

INCOMING / OUTGOING INSPECTION REPORT

PRODUCT ASSURANCE Space Science and Technology Department

Spacecraft/Project	HERSCHEL	Document No	SPIRE-RAL REP-001754		54
Instrument/Model	SPIRE / CQM (SMEC & CM3)	Issue No	1	REV	0
Subsystem	LAM	Date	30 Jul 03		

Check any harness and associated connectors associated with the Hardware

No.	Procedure	Remarks (Include NCR Number if applicable)	Check N/A or ✓
3.9.1	Bent pins		N/A
3.9.2	Internal / external damage		N/A
3.9.3	Internal debris		N/A
3.9.4	Protection caps fitted		N/A
3.9.5	Connector Savers fitted		N/A
3.9.6	EMC Covers Fitted		N/A
3.9.7	RED tag items/covers fitted		N/A
3.9.8	Any other damage		N/A

THE STATE OF	
Men.	
CLRC	

Rutherford Appleton Laboratory

INCOMING / OUTGOING INSPECTION REPORT

PRODUCT ASSURANCE
Space Science and Technology Department

Spacecraft/Project	HERSCHEL	Document No	SPIRE-RAL REP-001754		54
Instrument/Model	SPIRE / CQM (SMEC & CM3)	Issue No	1	REV	0
Subsystem	LAM	Date	30 Jul 03		

Pre Closure Checks

No.	Procedure	Remarks (Include NCR Number if applicable)	Check N/A or ✓
3.10.1	All internal units securely fastened locked		N/A
3.10.2	All internal connector fasteners locked		N/A
3.10.3	All cabling secure		N/A
3.10.4	No internal debris		N/A
3.10.5	Check packaging is correct		N/A
3.10.6	Shock recorders reset		N/A
3.9.7	Additional remarks		N/A

CLRC	Rutherford Appleton Laboratory	PRODUCT ASSURANCE INCOMING / OUTGOING INSPECTION REPORT Space Science and Technology Dep				
Spacecraft/Project		HERSCHEL	Document No	ment No SPIRE-RAL REP-001754		54
Instrument/Model		SPIRE / CQM (SMEC & CM3)	Issue No	1 REV 0		0
Subsystem		LAM	Date	30 Jul 03		


SECTION 4: VERIFICATION OF INTERFACES

Confirm all required interface-checking activities have been carried out.

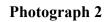
- **4.1 Mechanical interface** dimensions specified in the interface control documents such as mass, flatness of surfaces, location of fixing holes and overall dimensions should be measured accurately and recorded. **Record Test Report Number**, or confirm that measurement result is included in delivery documentation, (EIDP).
- **4.2 Electrical interfaces:** verifying the location and types of connectors against interface control document is normally carried as part of mechanical verification, confirm this has been done. Functional testing: final functional test report number should be noted.

No.	Procedure	Remarks (Include NCR Number if applicable)	Check N/A or ✓
4.1	Mechanical Interfaces Verification		N/A
4.2	Electrical Interfaces Verification		N/A


Photograph 1. CM3 Transit plate Damage ref HR-SP-RAL-NCR-042



Corner of Transit plate broken off loose in container.
All other corners Cracked



CM3 damage & Particle contamination ref HR-SP-RAL-NCR-042



Incoming inspection report SPIRE-RAL-REP-001754